



HDL-MPTL4C.48 Granite Display

# buspro

Issued: April 28, 2021 File Edition: B



Figure 1. Granite Display

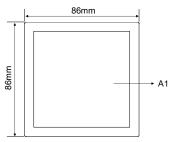


Figure 2. Dimensions - Front View

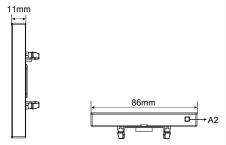


Figure 3. Dimensions - Side View Figure 4. Dimensions - Side View

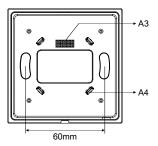


Figure 5. Dimensions - Back View

#### Overview

Granite Display (See Figure 1) is a high-end and multi-function control panel for home automation. With 4-inch LCD screen and full-screen touch control, it is convenient for the users to control lighting, curtain, scene, air conditioning, floor heating, music and fresh air in an intuitive way.

Its functions include:

- Built-in temperature and humidity sensor, proximity sensor
- Adjustable LCD backlight brightness
- LCD screen wakes up automatically
- Supports screen lock
- Supports sleep mode, the panel can be set to enter sleep mode if there is no operation for a certain period of time.
- 3 shortcut scene buttons, 4 function navigation buttons, and 1 main menu button available in main interface (All of which support local operation and configuration via HDL Buspro Setup Tool.)
- Time and environment status display and setting
- Dedicated pages for lighting, curtain, scene, air conditioning, floor heating, music and fresh air
- Up to 64 control buttons can be set in lighting page in total, with the control types of relays, dimmers, RGB lamp
- Up to 8 curtain motors supported for curtain control (including motorized curtain, roller blind motor), with the control types of open/close, stop, percentage adjustment, swing angle control
- Scene control: Up to 32 scenes supported
- Air conditioning control: Up to 8 air conditioners supported, with the control types of on/off, temperature adjustment, fan speed adjustment, mode switching
- Floor heating control: Up to 8 floor heating modules supported, with floor heating modes of Normal, Day, Night, Away, Auto and control types of on/off, temperature adjustment, floor cooling and floor heating switch, mode switching
- Music play: Up to 8 music players supported
- Fresh air control: Up to 8 fresh air devices supported with the control types of on/off, fan speed, mode, etc.
- Buspro voltage detection supported
- Online update supported via HDL Buspro Setup Tool

## **Components and Operation**

Dimensions - See Figure 2 - 5

A1. LCD screen: 4-inch touch screen

A2. Temperature and humidity sensor

A3. Communication interface: HDL Buspro bus connector for connecting to panel power interface.

A4. Mounting slot: Connects to panel power interface

Proximity sensing: Also known as wake-up function, when the panel detects someone, the LCD screen will wake up automatically

#### **Important Notes**

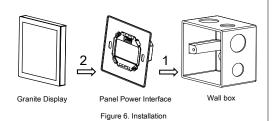
- The panel must be wall box installation.
- The panel must work in conjunction with power interface.
- Buspro connection Series connection. (hand-in-hand recommended)
- The panel should be connected to the switchboard for UI updating

# Safety Precautions

- The installation and testing for the product must be carried out by HDL Automation Co., Ltd. or its appointed service agencies. The electric construction shall comply with local laws and safety regulations.
- HDL will not be responsible for any consequence caused by the inexpert or faulty installation and wiring methods, which are not in accordance with the instructions contained in this operating instruction.
- Please do not privately disassemble or replace any parts of the product. Otherwise, it may cause mechanical fault, electric shock, fire or personal injuries.
- Please contact our after-sales departments or our designated service agencies for your maintenance service. Product failures caused by private disassembly are not subject to this warranty.

## **Package Contents**

HDL-MPTL4C.48\*1 / Datasheet\*1



#### **Technical Data**

Technical Data	
Basic Parameters	
Working voltage	12~30V DC
Working current	120mA/24V DC
Communication	HDL Buspro
Cable diameter of Buspro terminal	0.6-0.8mm
External Environment	
Working temperature	-5°C~45°C
Working relative humidity	≤90%
Storage temperature	-20°C~60°C
Storage relative humidity	≤93%
Specifications	
LCD screen resolution	720x720
Dimensions	86×86×11 (mm)
Net weight	92g
Housing material	Glass, aluminum, PC
Installation	Wall box (See Figure 6)
Protection rating (Compliant with EN 60529)	IP20

#### **Approved**

CE

RoHS

# **HDL Buspro Cable Guide**

HDL Buspro Cable
Yellow
White
Black
Red

### Installation

#### Installation - See Figure 6

- Step 1. Install the wall box in the wall.
- Step 2. Fix the power interface into the wall box with screws.
- Step 3. Hold the edge of the panel, and insert the panel in the slots of power interface vertically.

#### Technical support

E-mail: hdltickets@hdlautomation.com Website: https://www.hdlautomation.com

©Copyright by HDL Automation Co., Ltd. All rights reserved. Specifications subject to change without notice.